MEASUREMENTS CHART

date_____

Name:_____ Unit Name: _____

Please fill in ALL the measurements in the "NECESSARY MEASUREMENTS" boxes below.

Customer No: _____ (office use)

PRESENT DAY SIZES GENERALLY WORN

Suit Coat_____ (i.e. 42R, 46L)

Trousers_____waist_____inseam

Shirt_____neck, _____sleeves

Hat Size _____

(office use)

CW Coat:_____

Trouser:_____

Shirt:_____

Men's Height chart;

5'4" to 5'8"; Short

5'8" to 5'10"; Regular

5'10" to 6'3": Long

6'3" to 6'7": X-Long

PLEASE CIRCLE THE FIGURE THAT CLOSELY RESEMBLES YOUR FIGURE

POSTURE

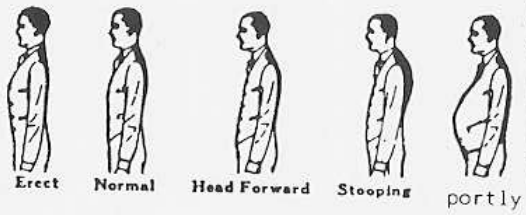

FIGURE

Slim ..... ☐
Regular ..... ☐
Stout ..... ☐

CHEST

Full ..... ☐
Regular ..... ☐
Flat ..... ☐

SHOULDERS



Encircle the figure nearest resembling the appearance of individual's shoulders.

Is one higher than other.....

If so, which.....How much.....

NECK

Long ..... ☐
Medium ..... ☐
Short ..... ☐

PLEASE MEASURE CAREFULLY!! INCORRECT MEASUREMENTS YIELD POOR FITTING CLOTHING!

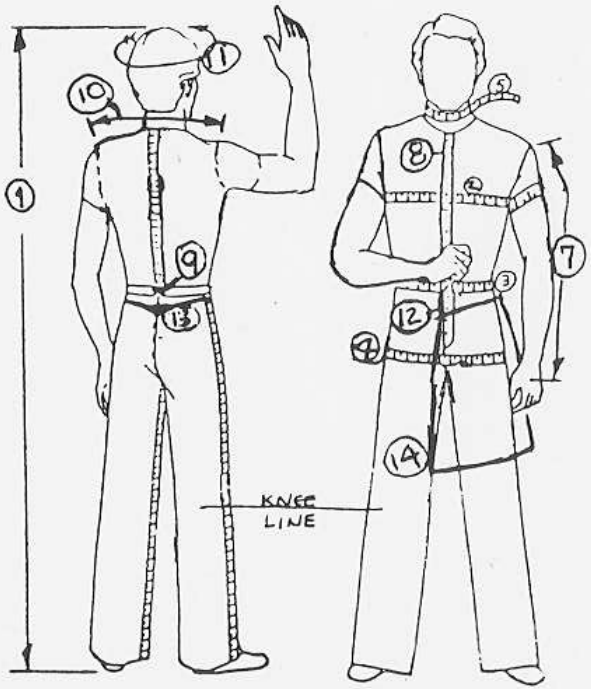

QUARTERMASTER SHOP
5565 Griswold Rd
Kimball, MI 48074

*** HOW TO MEASURE ***

NECESSARY MEASUREMENTS

WEIGHT: This figure is kept "on file" and used as a reference for your future orders.

1) HEIGHT: Taken while standing against a wall, in your stocking feet.

2) CHEST: Take a deep breath. Measure around the fullest part over the nipples.

3) NATURAL WAIST: Measure around the body 1" below the belly button. DON'T "SUCK IN" YOUR STOMACH!

4) HIPS: Measure around the fullest part of the hips and seat.

5) NECK: Measure around the neck at the Adam's Apple.

6) LARGEST STOMACH CIRCUMFERENCE: Measure around the largest part of the stomach.

7) COAT SLEEVE: From top of arm at shoulder to the crotch of the thumb.

8) FRONT WAIST LENGTH: From the spot where your collar bones meet in front, measure 1" below your belly button.

9) BACK WAIST LENGTH: From the small bone at the top of the spine, measure to the waist in back.

10) ACROSS TOP OF SHOULDERS: Measure total width of shoulders over top spinal bone.

11) HEAD CIRCUMFERENCE: Taken around the head, just above the ears.

(IF YOU HAVE A SPECIFIC LENGTH YOU DESIRE YOUR CUSTOM CLOTHING, PLEASE SUPPLY THE FOLLOWING; OTHERWISE, STANDARD LENGTHS WILL BE USED.)

12) FINISHED FRONT LENGTH OF SHELLJACKET: From the collar bones to bottom of the jacket.

13) FINISHED BACK LENGTH OF SHELLJACKET: From the small bone at the top of the spine to the bottom of the shelljacket.

14) FINISHED FRONT LENGTH OF FROCKCOATS: The total length in front you desire your frockcoat, from collar bones to bottom edge of coat.